Sport-Thieme badminton post

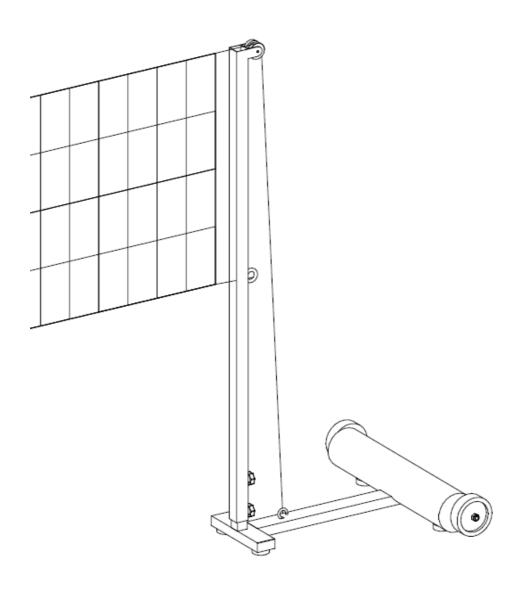
oper interne badrimen poet				
Prod. no.: (belt tensioning / pulley system)	Without additional weight	With additional weight		
Single post	116 3562 / 116 3575	116 8134 / 116 8147		
Pair of posts	116 35 <i>04</i> / 116 35 <i>5</i> 9	116 81 <i>05</i> / 116 81 <i>21</i>		



Operating/assembly instructions for the Sport-Thieme badminton post

Thank you very much for choosing a **Sport-Thieme** product. We want to make sure that you can enjoy this product, so here is some important advice for your safety as well as for the use and maintenance of the equipment.

Please read these instructions fully before you assemble and use the equipment.



III. 1 Sport-Thieme badminton post

Sport-Thieme badminton post

opert inferite badiminten peet				
Prod. no.: (belt tensioning / pulley system)	Without additional weight	With additional weight		
Single post	116 3562 / 116 3575	116 8134 / 116 8147		
Pair of posts	116 35 <i>04</i> / 116 35 <i>5</i> 9	116 81 <i>05 </i> 116 81 <i>21</i>		



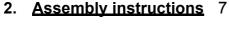
Included:

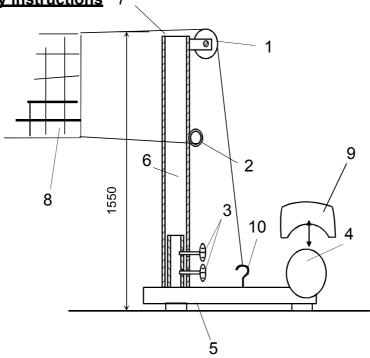
Pos.	Description
1	Pulley
2	Eyelet
3	Locking screw
4	Weight
5	Base
6	Badminton post
7	Tensioning cord
8	Net
9	Post with additional weight (Prod. no. 116 81XX)
10	Net hook

Available with *belt tensioning* (116 3562 / 116 3575 + 116 8134 / 116 8147) or *pulley system* (116 3504 / 116 3559 + 116 8105 / 116 8121)

1. General

The Sport-Thieme badminton post is designed in compliance with the latest rules, DIN EN 1509 and DBV rules. The low construction without additional struts reduces the risk of injury. The post can be disassembled for quick setting up and taking down. The additional weight of a post (prod. no. 116 81XX) leads to the post's high total weight. This makes it easier to use when setting up on multiple courts.





Sport-Thieme badminton post

- part time time time time to the time time time time time time time tim			
Prod. no.: (belt tensioning / pulley system)	Without additional weight	With additional weight	
Single post	116 3562 / 116 3575	116 8134 / 116 8147	
Pair of posts	116 35 <i>04</i> / 116 35 <i>5</i> 9	116 81 <i>05</i> / 116 81 <i>21</i>	



1 Setting up the posts

- Place the badminton posts (6) onto the pin on the base (5) with the additional weight (4).
- Adjust the post using the locking screws (3). (The holes set a height of 1550 mm).

2 Attaching the net

- Guide the net's top tensioning cord (7) over the pulley (1) and attach it to the net hook (10).
- Attach the bottom tensioning cord to the eyelet (2). Depending on the tensioning system, tensioning of the latter can achieve lifting and smoothing of the net.

3 <u>Tensioning the net</u>

- Place the posts as far apart from each another as possible **without** the ends with the additional weight lifting from the floor.
- If necessary, tighten the bottom rope or slacken it.
- Posts with additional weights (9) allow for higher net tension.
- The post weight without additional weight is approx. 65 kg; the post weight with additional weight is approx. 115 kg.
- With the posts 116 81XX, the additional weight is mounted to the base weight using the screws included.
- The posts 116 35XX **cannot** be fitted with an additional weight.

<u>Caution</u>: Be mindful of the post's stability!

Sport-Thieme badminton post

oper interne badrimen poet				
Prod. no.: (belt tensioning / pulley system)	Without additional weight	With additional weight		
Single post	116 3562 / 116 3575	116 8134 / 116 8147		
Pair of posts	116 35 <i>04</i> / 116 35 <i>5</i> 9	116 81 <i>05</i> / 116 81 <i>21</i>		



Caution: Do not overload or climb the equipment!



Maintenance and care instructions

Instructions:

Carry out a visual check at regular intervals. Due to our continuous quality control of the products, technical changes may occur which may lead to slight deviations in the instructions.

Check at regular intervals that the screw connections are tight

Check the equipment for possible damage and replace worn-out parts.

Ensure that moveable parts are free-moving.

We are happy to answer any questions you may have.

Your **Sport-Thieme** Team

page 4 of 4

04/2016